EFFICIENCY PRODUCTION, INC Build-A-Box™ Tab Data 2010


EFFICIENCY PRODUCTION, INC.

AMERICA'S TRENCH BOX BUILDER™

Build-A-BoxTM Modular Trench Shielding System









EFFICIENT PRODUCTS

Fax: 517.676.0373

Tabulated Data Effective January 4, 2010



America's Trench Box Builder™



Table of Contents

Efficiency Production Inc. 685 Hull Rd. Mason, MI 48854 800-552-8800 • 517-676-8800 • Fax: 517.676.0373 www.efficiencyproduction.com

| General Information | 1 |
|--|-------------|
| Soil Classification | 2 |
| Data Limitations | 3 |
| Assembly | 4-6 |
| Configurations | 7 |
| Installation & Usage Notes | 8-9 |
| 2-Sided Box - Panel Selection Chart | 10 |
| 3-Sided Box Sectional Corner Posts | 11-16 |
| Full Length Corner Posts | 17-22 |
| 4-Sided Box - Sectional & Full Length Corner Posts | 23-28 |
| Shield & Spreader Placement | 29 |
| Additional Certifications | .Appendix A |



America's trench box builder™



General Information

This tabulated data is a general set of guidelines and tables to assist the competent person in selecting a safety system and the proper shoring or shielding equipment. The competent person has sole responsibility for job site safety and the proper selection and installation and removal of the shoring or shielding equipment.

This tabulated data is not intended to be used as a job specific excavation safety plan, but shall be used by the competent person to supplement his training, his experience and his knowledge of the job conditions and soil type.

- 1. The BUILD-A-BOX[™] Modular Trench Shielding System tabulated data is based on the OSHA Safety requirements defined in 29 CFR, Part 1926, Subpart P Excavations and Trenches.
- 2. This data is to be used by a soils engineer, or a competent person. The competent person shall be experienced and knowledgeable of trenching and excavation procedures, the use of modular trench shielding systems, soils identification, and the OSHA standards.
 - a. A trained competent person shall: supervise all excavation operations; ensure that all personnel are working in safe conditions; and have thorough knowledge of this tabulated data. The competent person shall have the authority to stop work when it is unsafe for workers to enter an excavation.
 - b. All personnel shall be trained in correct excavation procedures, proper use of the protective system and all safety precautions.
 - c. Excavations and protective systems shall be inspected a minimum of once each working day and whenever there is a change of soil, water, or other job site conditions.
 - d. All lifting and pulling equipment, including cables, slings, chains, shackles and safety hooks shall be evaluated for suitability and capacity, and shall be inspected for damage or defects prior to use.
- 3. The competent person shall continually monitor the excavation for signs of deterioration such as seepage of water or flowing soil into the excavation. Promptly dewater any accumulated water and reassess the trench for safety. Changing soil conditions may require adjustments to the shoring system.
 - a. All installation and removal of shielding or shoring shall be from above ground only.
 - b. Do not allow personnel to enter an excavation that is not properly shored, shielded or sloped.
 - c. Personnel shall always work within the shielding or shoring. Personnel shall not stand on the edge of an un-shored excavation.
 - d. All personnel shall enter and exit excavations only within shielded or shored areas.
- 4. The tabulated data shall only be used for those soil conditions indicated. The data is not considered adequate when loads imposed by structures, equipment, traffic, or stored materials adjacent to the trench exceed the assumed design surcharge loads of 20,000 pounds, or the imposed load of a 2 ft. spoil pile located less than 2 ft. from the edge of the excavation. An engineered shielding or shoring design is required for conditions other than those assumed in the tables.
- 5. Proper backfill sufficient to stabilize the BUILD-A-BOX™ and to minimize ground surface and/or foundation settlements is required. Where such settlements are not a concern, over digging may be performed, however, the clear distance shall not exceed 6 inches.
- 6. No vertical or horizontal loads shall be applied to the adjustable strut or static braces except as specified by Efficiency Production. Any mishandling, such as pounding with the backhoe bucket, will void the tabulated data.



America's trench box builder™



Soil Classification

Classification of Soil Types

The soil descriptions for OSHA Type "A", "B", & "C" Soils are based on Appendix A to OSHA Subpart P of 29CFR Part 1926, "Excavations and Trenches". The Type "C-60" Soil referred to in Efficiency's Tabulated Data represents a more stable soil condition than the Type "C" described in Appendix A.

Type "A" Soil - Equivalent weight effect of 25 PSF per foot of depth.

Description: Cohesive soil (i.e., slay, silty clay, sandy clay, clay loam) with an unconfined compressive strength of 1.5 TSF (tons per square foot) or greater; or cemented soils such as caliche and hardpan. No soil is Type A if the soil is fissured; subject to vibration from heavy traffic, pile driving or similar effects; has been previously disturbed; or part of a sloped, layered system where the layers dip into the excavation on a slope of four horizontal to one vertical (4H:1V) or greater.

Type "B" Soil - Equivalent weight effect of 45 PSF per foot of depth.

Description: Cohesive soil with an unconfined compressive strength greater than .5 TSF but less than 1.5 TSF; and granular cohesionless soils including angular gravel, silt, silt loam, sandy loam, and in some cases, silty clay loam and sand clay loam; previously disturbed soils except those which would otherwise be classed as Type C; soil that meets requirements for Type A, but is fissured or subject to vibration; dry rock that is unstable; and material that is part of a layered system where layers dip into the excavation on a slope less steep than four horizontal to one vertical (4H:1V), but only if the material would otherwise be classified as Type B.

<u>Type "C-60" Soil</u> - Equivalent weight effect of **60 PSF** per foot of depth.

Description: Soft cohesive to moist soil with an unconfined compressive strength less than .5 TSF; moist cohesive soil or moist dense sand which is not flowing or submerged. When cut with near vertical side walls, soil can stand with unsupported vertical sidewalls long enough for shoring installation. (see "1.c.")

Type "C-80" Soil - Equivalent weight effect of 80 PSF per foot of depth.

Description: Cohesive soil with an unconfirmed compressive strength of .5 TSF or less; granular soils including gravel, sand, and loamy sand; submerged soil or soil from which water is freely seeping; submerged rock that is not stable; and material in a sloped, layered system where the layers dip into the excavation on a slope of four horizontal to one vertical (4H: 1V) or steeper.





Data Limitations

- A. When only the lower portion of a trench is to be shored and the remaining portion is benched or sloped at an angle steeper than three horizontal to one vertical (3H:1V), the allowable depth of excavation shall be measured from the top of the overall trench and not the toe of the sloped portion.
- B. In sloped excavations, the top of the shield must be a minimum of 18 inches above the bottom of the slope and the top struts/braces must be located below the bottom of the slope. In unsloped excavations, the top of the shield may be flush with the ground surface, provided that the competent person determines that there is no hazard of objects rolling into the excavation.
- C. BUILD-A-BOX™ Modular Trench Shield Systems shall be used with Efficiency Production adjustable struts and static braces pinned in place with two (2) Efficiency Production supplied 5/8" diameter pins at each end of the strut or brace as illustrated on page 5.
- D. BUILD-A-BOX™ Modular Trench Shield Systems shall be assembled and installed as shown and in accordance with these instructions. Note that installation videos and training at Efficiency Production are available upon request.
- E. BUILD-A-BOX™ Modular Trench Shield Systems shall be handled by using the lifting lugs installed in holes provided in each panel or corner post. Stacking Brackets shall be used when stacking modular systems.
- F. The bottom of the BUILD-A-BOX™ shall be located no more than two feet from the bottom of the excavation in soil Types "A", "B" and "C-60\80" as long as no loss of soil from behind or below the shield is encountered. Proper benching of trench wall is required.




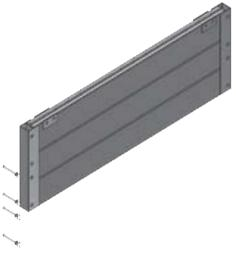
Assembly

Step 1

Slide first panel into corner post and pin in place. Slide perpendicular panel into the corner posts and pin in place. Continue with as many panels as necessary to achieve desired height. Be sure to secure with pins and keepers.








Step 2Slide corner posts onto panels and pin in place. Be sure to secure with

pins and keepers.





Assembly

Step 3

To complete the third side, slide panels into the corner posts and pin in place. Add corner posts onto the panel and pin in place. Be sure to secure with pins and keepers.



Step 4a

To assemble last side, slide panels down into corner posts until desired height is achieved. Pin panels to corner posts. Be sure to secure with pins and keepers.




Step 4b

Or, slide a pair of aluminum telescoping spreaders into corner posts and secure with pins and keepers. Note: At least two spreaders are required.















Step 1

Lay the Arch on the ground and slide the corner posts onto the pin brackets on the arch and secure with pins and keepers.

Step 2

Stand the Arch up, and slide panels into the corner posts. Continue with as many panels on each side as necessary to reach desired height. Secure with pins and keepers.

Step 3

Slide corner posts onto panels and secure with pins and keepers. Complete the fourth side by installing either panels, spreaders, or another Arch.





Configurations

Two-Sided Configurations



Two-sided configuration with telescoping spreaders and full length corner posts



Two-sided configuration with full length corner posts and arches



Two-Sided corner configuration with adjustable spreader struts and full length corner posts

Three-Sided Configurations



Three-sided configuration with telescoping spreaders and removed bottom panel



Three-Way "T" Configuration with adjustable spreader struts and combination t-posts and 4-way posts



Large, three-sided configuration with hi-clearance arches and splice plates

Four-Sided Configurations



Four-sided configuration with sectional corner posts and removed bottom panel



Four-sided inside a four-sided Configuration



ClearSpan[™] Configuration with full length corner posts



Installation and Usage Notes

- 1) Numerous other combinations of panels, corner posts, t-posts, 4-way posts and struts, other than those shown on page 7, are permissible with approval from Efficiency Production.
- (2) Build-A-Box[™] Modular Trench Shielding Systems, are designed for use with Efficiency Production adjustable struts and static braces.
- (3) Depth ratings are based on one strut per sectional corner post pair on 24 inch centers for the entire height of the system. Sectional corner posts must be installed in a manner to have the struts centered on the posts and in line with the panel joints. Alternately, struts may be used on 36 inch vertical centers if used with full length end posts. The full length end posts must extend to within 12 inches of the top and bottom of the panels. Full length corner posts may extend below the bottom of the panels to serve as legs; however depth of cut remains the same.
- (4) When splice kits are used the PSF rating is the same as the resultant length panel (see tabulated data). All available bolt holes must be used. Three-quarter (3/4) inch ASTM A-325 hex head cap bolts, washers, lock washers, and nuts must be used for each panel splice kit. Tighten all to 140 foot-pounds. When using multiple splice kits vertically they mat be either Aligned or staggered.
- (5) When t-posts or 4-way corner posts are used, struts must be installed at every t-post and/ or corner post, on the same maximum vertical centers as the ends.
- (6) Each wheel kit assembly may be used to lift a maximum of 1,500 pounds. Two wheel kits are required per panel section.
- (7) Four or 6 foot tall panels with or without factory installed cutouts may be substituted for two or three, 2 foot panels with no penalty in depth of cut.





Installation

Step 1

Excavate to grade just slightly wider than Build-A-Box dimension. Dig walls vertical to minimum of 18 in. below the top of the box. Slope soil above box according to manufacturer's tabulated data.








Step 2Lower box into trench. Backfill

between outside wall of the box and wall of the trench before use.





All Lifting Devices should be properly sized, designed, and used in compliance with all industry regulations and in conjunction with a trained and knowledgeable rigging and lifting expert's recommendations.

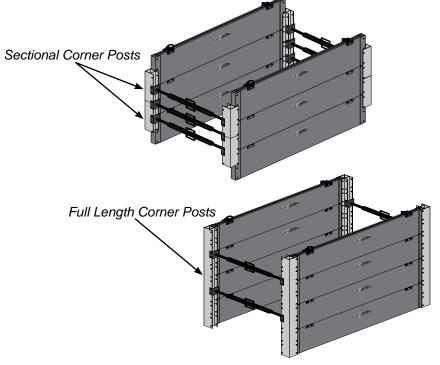


America's trench box builder™



Sectional or Full Length Corner Posts Struts on 24 or 36 in. vertical centers

| 2-Sided Buil | 2-Sided Build-A-Box™ Modular Trench Shield System | | | | | | | | |
|-----------------|--|-----------------|--------------------------------|----|------|------|--|--|--|
| Panel Selec | ction Chart | Shield Capacity | Depth of Cut (ft.) - Soil Type | | | | | | |
| Ht. x Lg. (Ft.) | Weight (Lbs.) | (PSF) | A | В | C-60 | C-80 | | | |
| 22 BBP | 28 | 2,400 | 96 | 53 | 40 | 30 | | | |
| 23 BBP | 40 | 2,400 | 96 | 53 | 40 | 30 | | | |
| 24 BBP | 52 | 2,400 | 96 | 53 | 40 | 30 | | | |
| 25 BBP | 64 | 2,400 | 96 | 53 | 40 | 30 | | | |
| 26 BBP | 76 | 2,400 | 96 | 53 | 40 | 30 | | | |
| 27 BBP | 88 | 1,740 | 70 | 39 | 29 | 22 | | | |
| 28 BBP | 100 | 1,440 | 58 | 32 | 24 | 18 | | | |
| 29 BBP | 112 | 1200 | 48 | 27 | 20 | 15 | | | |
| 210 BBP | 124 | 960 | 38 | 21 | 16 | 12 | | | |
| 211 BBP | 136 | 840 | 34 | 19 | 14 | 11 | | | |
| 212 BBP | 148 | 780 | 31 | 17 | 13 | 10 | | | |
| 213 BBP | 160 | 660 | 26 | 15 | 11 | 8 | | | |
| 214 BBP | 172 | 600 | 24 | 13 | 10 | 8 | | | |
| 215 BBP | 184 | 540 | 22 | 12 | 9 | 7 | | | |
| 216 BBP | 196 | 480 | 19 | 11 | 8 | 6 | | | |
| 217 BBP | 208 | 420 | 17 | 9 | 7 | 5 | | | |
| 218 BBP | 220 | 360 | 14 | 8 | 6 | 5 | | | |
| 219 BBP | 232 | 300 | 12 | 7 | 5 | 4 | | | |
| 220 BBP | 244 | 240 | 10 | 5 | 4 | 3 | | | |

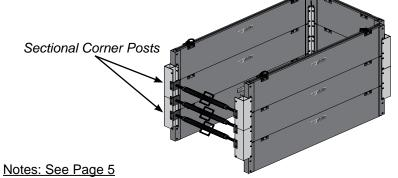







3 and 4 ft. ConfigurationsStruts on 24 in. vertical centers on open end

| 3-Sided Build-A-Box™ Modular Trench Shield System | | | | | | |
|--|-----------------|--------------------------------|----|------|------|--|
| Width x Length | Shield Capacity | Depth of Cut (ft.) - Soil Type | | | | |
| (Ft.) | (PSF) | A | В | C-60 | C-80 | |
| 3 X 2 | 2,160 | 86 | 48 | 36 | 27 | |
| 3 X 3 | 2,160 | 86 | 48 | 36 | 27 | |
| 3 X 4 | 2,160 | 86 | 48 | 36 | 27 | |
| 3 X 5 | 2,100 | 84 | 47 | 35 | 26 | |
| 3 X 6 | 2,040 | 82 | 45 | 34 | 25 | |
| 3 X 7 | 1,740 | 70 | 39 | 29 | 21 | |
| 3 X 8 | 1,440 | 58 | 32 | 24 | 18 | |
| 3 X 9 | 1,200 | 48 | 27 | 20 | 15 | |
| 3 X 10 | 960 | 38 | 21 | 16 | 12 | |
| 3 X 11 | 840 | 34 | 19 | 14 | 10 | |
| 3 X 12 | 780 | 31 | 17 | 13 | 9 | |
| 3 X 13 | 660 | 26 | 15 | 11 | 8 | |
| 3 X 14 | 600 | 24 | 13 | 10 | 7 | |
| 3 X 15 | 540 | 22 | 12 | 9 | 6 | |
| 3 X 16 | 480 | 19 | 11 | 8 | 6 | |
| 3 X 17 | 420 | 17 | 9 | 7 | 5 | |
| 3 X 18 | 360 | 14 | 8 | 6 | 4 | |
| 3 X 19 | 300 | 12 | 7 | 5 | 3 | |
| 3 X 20 | 240 | 10 | 5 | 4 | 3 | |
| 4 X 2 | 2,160 | 86 | 48 | 36 | 27 | |
| 4 X 4 | 2,160 | 86 | 48 | 36 | 27 | |
| 4 X 5 | 2,100 | 84 | 47 | 35 | 26 | |
| 4 X 6 | 2,040 | 82 | 45 | 34 | 25 | |
| 4 X 7 | 1,620 | 65 | 36 | 27 | 20 | |
| 4 X 8 | 1,320 | 53 | 29 | 22 | 16 | |
| 4 X 9 | 1,200 | 48 | 27 | 20 | 15 | |
| 4 X 10 | 900 | 36 | 20 | 15 | 11 | |
| 4 X 11 | 840 | 34 | 19 | 14 | 10 | |
| 4 X 12 | 780 | 31 | 17 | 13 | 9 | |
| 4 X 13 | 660 | 26 | 15 | 11 | 8 | |
| 4 X 14 | 600 | 24 | 13 | 10 | 7 | |
| 4 X 15 | 540 | 22 | 12 | 9 | 6 | |
| 4 X 16 | 480 | 19 | 11 | 8 | 6 | |
| 4 X 17 | 420 | 17 | 9 | 7 | 5 | |
| 4 X 18 | 360 | 14 | 8 | 6 | 4 | |
| 4 X 19 | 300 | 12 | 7 | 5 | 3 | |
| 4 X 20 | 240 | 10 | 5 | 4 | 3 | |



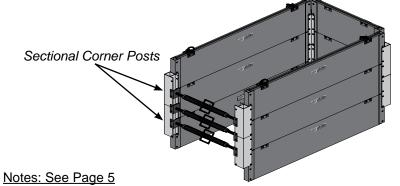






5 and 6 ft. ConfigurationsStruts on 24 in. vertical centers on open end

| Width x Length | A-Box™ Modular Shield Capacity | Depth of Cut (ft.) - Soil Type | | | | |
|----------------|---------------------------------|--------------------------------|----|------|------|--|
| (Ft.) | (PSF) | A | В | C-60 | C-80 | |
| 5 X 2 | 2,100 | 84 | 47 | 35 | 26 | |
| 5 X 5 | 2,100 | 84 | 47 | 35 | 26 | |
| 5 X 6 | 2,040 | 82 | 45 | 34 | 25 | |
| 5 X 7 | 1,620 | 65 | 36 | 27 | 20 | |
| 5 X 8 | 1,200 | 48 | 27 | 20 | 15 | |
| 5 X 9 | 1,050 | 42 | 23 | 18 | 13 | |
| 5 X 10 | 900 | 36 | 20 | 15 | 11 | |
| 5 X 11 | 840 | 34 | 19 | 14 | 10 | |
| 5 X 12 | 780 | 31 | 17 | 13 | 9 | |
| 5 X 13 | 660 | 26 | 15 | 11 | 8 | |
| 5 X 14 | 600 | 24 | 13 | 10 | 7 | |
| 5 X 15 | 540 | 22 | 12 | 9 | 6 | |
| 5 X 16 | 480 | 19 | 11 | 8 | 6 | |
| 5 X 17 | 420 | 17 | 9 | 7 | 5 | |
| 5 X 18 | 360 | 14 | 8 | 6 | 4 | |
| 5 X 19 | 300 | 12 | 7 | 5 | 3 | |
| 5 X 20 | 240 | 10 | 5 | 4 | 3 | |
| 6 X 2 | 2,100 | 84 | 47 | 35 | 26 | |
| 6 X 6 | 2,040 | 82 | 45 | 34 | 25 | |
| 6 X 7 | 1,620 | 65 | 36 | 27 | 20 | |
| 6 X 8 | 1,260 | 50 | 28 | 21 | 15 | |
| 6 X 9 | 900 | 36 | 20 | 15 | 11 | |
| 6 X 10 | 840 | 34 | 19 | 14 | 10 | |
| 6 X 11 | 810 | 32 | 18 | 14 | 10 | |
| 6 X 12 | 780 | 31 | 17 | 13 | 9 | |
| 6 X 13 | 660 | 26 | 15 | 11 | 8 | |
| 6 X 14 | 600 | 24 | 13 | 10 | 7 | |
| 6 X 15 | 540 | 22 | 12 | 9 | 6 | |
| 6 X 16 | 480 | 19 | 11 | 8 | 6 | |
| 6 X 17 | 420 | 17 | 9 | 7 | 5 | |
| 6 X 18 | 360 | 14 | 8 | 6 | 4 | |
| 6 X 19 | 300 | 12 | 7 | 5 | 3 | |
| 6 X 20 | 240 | 10 | 5 | 4 | 3 | |



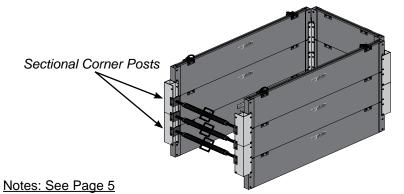






7 and 8 ft. Configurations Struts on 24 in. vertical centers on open end

| Width x Length | Shield Capacity | Depth of Cut (ft.) - Soil Type | | | | |
|----------------|-----------------|--------------------------------|----|------|------|--|
| (Ft.) | (PSF) | A | В | C-60 | C-80 | |
| 7 X 2 | 1,740 | 70 | 39 | 29 | 21 | |
| 7 X 7 | 1,620 | 65 | 36 | 27 | 20 | |
| 7 X 8 | 1,200 | 48 | 27 | 20 | 15 | |
| 7 X 9 | 1,020 | 41 | 23 | 17 | 12 | |
| 7 X 10 | 840 | 34 | 19 | 14 | 10 | |
| 7 X 11 | 780 | 31 | 17 | 13 | 9 | |
| 7 X 12 | 720 | 29 | 16 | 12 | 9 | |
| 7 X 13 | 630 | 25 | 14 | 11 | 7 | |
| 7 X 14 | 540 | 22 | 12 | 9 | 6 | |
| 7 X 15 | 510 | 20 | 11 | 9 | 6 | |
| 7 X 16 | 480 | 19 | 11 | 8 | 6 | |
| 7 X 17 | 420 | 17 | 9 | 7 | 5 | |
| 7 X 18 | 360 | 14 | 8 | 6 | 4 | |
| 7 X 19 | 300 | 12 | 7 | 5 | 3 | |
| 7 X 20 | 240 | 10 | 5 | 4 | 3 | |
| 8 X 2 | 1,620 | 65 | 36 | 27 | 20 | |
| 8 X 8 | 1,200 | 48 | 27 | 20 | 15 | |
| 8 X 9 | 1,020 | 41 | 23 | 17 | 12 | |
| 8 X 10 | 840 | 34 | 19 | 14 | 10 | |
| 8 X 11 | 780 | 31 | 17 | 13 | 9 | |
| 8 X 12 | 720 | 29 | 16 | 12 | 9 | |
| 8 X 13 | 630 | 25 | 14 | 11 | 7 | |
| 8 X 14 | 540 | 22 | 12 | 9 | 6 | |
| 8 X 15 | 510 | 20 | 11 | 9 | 6 | |
| 8 X 16 | 480 | 19 | 11 | 8 | 6 | |
| 8 X 17 | 420 | 17 | 9 | 7 | 5 | |
| 8 X 18 | 360 | 14 | 8 | 6 | 4 | |
| 8 X 19 | 300 | 12 | 7 | 5 | 3 | |
| 8 X 20 | 240 | 10 | 5 | 4 | 3 | |



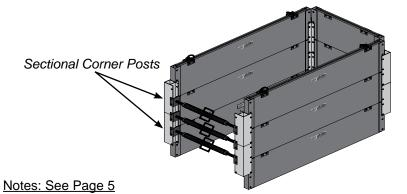







9, 10, and 11 ft. Configurations Struts on 24 in. vertical centers on open end

| 3-Sided Build-A-Box™ Modular Trench Shield System | | | | | | | |
|--|-----------------|--------------------------------|----|------|------|--|--|
| Width x Length | Shield Capacity | Depth of Cut (ft.) - Soil Type | | | | | |
| (Ft.) | (PSF) | A | В | C-60 | C-80 | | |
| 9 X 2 | 1,200 | 48 | 27 | 20 | 15 | | |
| 9 X 9 | 1,020 | 41 | 23 | 17 | 12 | | |
| 9 X 10 | 840 | 34 | 19 | 14 | 10 | | |
| 9 X 11 | 780 | 31 | 17 | 13 | 9 | | |
| 9 X 12 | 720 | 29 | 16 | 12 | 9 | | |
| 9 X 13 | 630 | 25 | 14 | 11 | 7 | | |
| 9 X 14 | 540 | 22 | 12 | 9 | 6 | | |
| 9 X 15 | 510 | 20 | 11 | 9 | 6 | | |
| 9 X 16 | 480 | 19 | 11 | 8 | 6 | | |
| 9 X 17 | 420 | 17 | 9 | 7 | 5 | | |
| 9 X 18 | 360 | 14 | 8 | 6 | 4 | | |
| 9 X 19 | 300 | 12 | 7 | 5 | 3 | | |
| 9 X 20 | 240 | 10 | 5 | 4 | 3 | | |
| 10 X 2 | 840 | 34 | 19 | 14 | 10 | | |
| 10 X 10 | 780 | 31 | 17 | 13 | 9 | | |
| 10 X 11 | 750 | 30 | 17 | 13 | 9 | | |
| 10 X 12 | 720 | 29 | 16 | 12 | 9 | | |
| 10 X 13 | 630 | 25 | 14 | 11 | 7 | | |
| 10 X 14 | 540 | 22 | 12 | 9 | 6 | | |
| 10 X 15 | 510 | 20 | 11 | 9 | 6 | | |
| 10 X 16 | 480 | 19 | 11 | 8 | 6 | | |
| 10 X 17 | 420 | 17 | 9 | 7 | 5 | | |
| 10 X 18 | 360 | 14 | 8 | 6 | 4 | | |
| 10 X 19 | 300 | 12 | 7 | 5 | 3 | | |
| 10 X 20 | 240 | 10 | 5 | 4 | 3 | | |
| 11 X 2 | 840 | 34 | 19 | 14 | 10 | | |
| 11 X 11 | 780 | 31 | 17 | 13 | 9 | | |
| 11 X 12 | 720 | 29 | 16 | 12 | 9 | | |
| 11 X 13 | 630 | 25 | 14 | 11 | 7 | | |
| 11 X 14 | 540 | 22 | 12 | 9 | 6 | | |
| 11 X 15 | 510 | 20 | 11 | 9 | 6 | | |
| 11 X 16 | 480 | 19 | 11 | 8 | 6 | | |
| 11 X 17 | 420 | 17 | 9 | 7 | 5 | | |
| 11 X 17 | 360 | 14 | 8 | 6 | 4 | | |
| 11 X 19 | 300 | 12 | 7 | 5 | 3 | | |
| 11 X 20 | 240 | 10 | 5 | 4 | 3 | | |



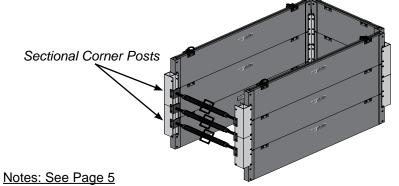






12, 13, 14, and 15 ft. ConfigurationsStruts on 24 in. vertical centers on open end

| Width x Length | Shield Capacity | Depth of Cut (ft.) - Soil Type | | | | |
|----------------|-----------------|--------------------------------|----|------|------|--|
| (Ft.) | (PSF) | A | В | C-60 | C-80 | |
| 12 X 2 | 780 | 31 | 17 | 13 | 9 | |
| 12 X 12 | 660 | 26 | 15 | 11 | 8 | |
| 12 X 13 | 580 | 23 | 13 | 10 | 7 | |
| 12 X 14 | 540 | 22 | 12 | 9 | 6 | |
| 12 X 15 | 510 | 20 | 11 | 9 | 6 | |
| 12 X 16 | 480 | 19 | 11 | 8 | 6 | |
| 12 X 17 | 420 | 17 | 9 | 7 | 5 | |
| 12 X 18 | 360 | 14 | 8 | 6 | 4 | |
| 12 X 19 | 300 | 12 | 7 | 5 | 3 | |
| 12 X 20 | 240 | 10 | 5 | 4 | 3 | |
| 13 X 2 | 660 | 26 | 15 | 11 | 8 | |
| 13 X 13 | 580 | 23 | 13 | 10 | 7 | |
| 13 X 14 | 540 | 22 | 12 | 9 | 6 | |
| 13 X 15 | 510 | 20 | 11 | 9 | 6 | |
| 13 X 16 | 480 | 19 | 11 | 8 | 6 | |
| 13 X 17 | 420 | 17 | 9 | 7 | 5 | |
| 13 X 18 | 360 | 14 | 8 | 6 | 4 | |
| 13 X 19 | 300 | 12 | 7 | 5 | 3 | |
| 13 X 20 | 240 | 10 | 5 | 4 | 3 | |
| 14 X 2 | 600 | 24 | 13 | 10 | 7 | |
| 14 X 14 | 480 | 19 | 11 | 8 | 6 | |
| 14 X 15 | 480 | 19 | 11 | 8 | 6 | |
| 14 X 16 | 480 | 19 | 11 | 8 | 6 | |
| 14 X 17 | 420 | 17 | 9 | 7 | 5 | |
| 14 X 18 | 360 | 14 | 8 | 6 | 4 | |
| 14 X 19 | 300 | 12 | 7 | 5 | 3 | |
| 14 X 20 | 240 | 10 | 5 | 4 | 3 | |
| 15 X 2 | 540 | 22 | 12 | 9 | 6 | |
| 15 X 15 | 480 | 19 | 11 | 8 | 6 | |
| 15 X 16 | 480 | 19 | 11 | 8 | 6 | |
| 15 X 17 | 420 | 17 | 9 | 7 | 5 | |
| 15 X 18 | 360 | 14 | 8 | 6 | 4 | |
| 15 X 19 | 300 | 12 | 7 | 5 | 3 | |
| 15 X 20 | 240 | 10 | 5 | 4 | 3 | |



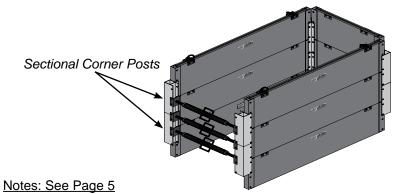






16, 17, 18, 19, and 20 ft. Configurations Struts on 24 in. vertical centers on open end

| 3-Sided Build-A | 3-Sided Build-A-Box [™] Modular Trench Shield System | | | | | | |
|-----------------|--|--------------------------------|----|------|------|--|--|
| Width x Length | Shield Capacity | Depth of Cut (ft.) - Soil Type | | | | | |
| (Ft.) | (PSF) | A | В | C-60 | C-80 | | |
| 16 X 2 | 480 | 19 | 11 | 8 | 6 | | |
| 16 X 16 | 480 | 19 | 11 | 8 | 6 | | |
| 16 X 17 | 420 | 17 | 9 | 7 | 5 | | |
| 16 X 18 | 360 | 14 | 8 | 6 | 4 | | |
| 16 X 19 | 300 | 12 | 7 | 5 | 3 | | |
| 16 X 20 | 240 | 10 | 5 | 4 | 3 | | |
| 17 X 2 | 420 | 17 | 9 | 7 | 5 | | |
| 17 X 17 | 420 | 17 | 9 | 7 | 5 | | |
| 17 X 18 | 360 | 14 | 8 | 6 | 4 | | |
| 17 X 19 | 300 | 12 | 7 | 5 | 3 | | |
| 17 X 20 | 240 | 10 | 5 | 4 | 3 | | |
| 18 X 2 | 360 | 14 | 8 | 6 | 4 | | |
| 18 X 18 | 360 | 14 | 8 | 6 | 4 | | |
| 18 X 19 | 300 | 12 | 7 | 5 | 3 | | |
| 18 X 20 | 240 | 10 | 5 | 4 | 3 | | |
| 19 X 2 | 300 | 12 | 7 | 5 | 3 | | |
| 19 X 19 | 300 | 12 | 7 | 5 | 3 | | |
| 19 X 20 | 240 | 10 | 5 | 4 | 3 | | |
| 20 X 2 | 240 | 10 | 5 | 4 | 3 | | |
| 20 X 20 | 240 | 10 | 5 | 4 | 3 | | |

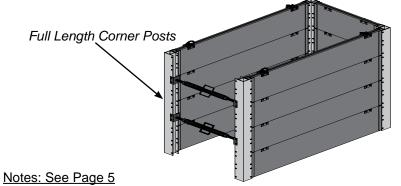







3 and 4 ft. ConfigurationsStruts on 36 in. vertical centers on open end

| 3-Sided Build-A-Box™ Modular Trench Shield System | | | | | | |
|--|-----------------|----|--------------|------------------|------|--|
| Width x Length | Shield Capacity | | Depth of Cut | ft.) - Soil Type | | |
| (Ft.) | (PSF) | A | В | C-60 | C-80 | |
| 3 X 2 | 1,680 | 67 | 37 | 28 | 21 | |
| 3 X 3 | 1,680 | 67 | 37 | 28 | 21 | |
| 3 X 4 | 1,620 | 65 | 36 | 27 | 20 | |
| 3 X 5 | 1,500 | 60 | 33 | 25 | 18 | |
| 3 X 6 | 1,320 | 53 | 29 | 22 | 16 | |
| 3 X 7 | 1,140 | 46 | 25 | 19 | 14 | |
| 3 X 8 | 1,020 | 41 | 23 | 17 | 12 | |
| 3 X 9 | 900 | 36 | 20 | 15 | 11 | |
| 3 X 10 | 780 | 31 | 17 | 13 | 9 | |
| 3 X 11 | 690 | 28 | 15 | 12 | 8 | |
| 3 X 12 | 600 | 24 | 13 | 10 | 7 | |
| 3 X 13 | 570 | 23 | 13 | 10 | 7 | |
| 3 X 14 | 540 | 22 | 12 | 9 | 6 | |
| 3 X 15 | 510 | 20 | 11 | 9 | 6 | |
| 3 X 16 | 480 | 19 | 11 | 8 | 6 | |
| 3 X 17 | 420 | 17 | 9 | 7 | 5 | |
| 3 X 18 | 360 | 14 | 8 | 6 | 4 | |
| 3 X 19 | 300 | 12 | 7 | 5 | 3 | |
| 3 X 20 | 240 | 10 | 5 | 4 | 3 | |
| 4 X 2 | 1,680 | 67 | 37 | 28 | 21 | |
| 4 X 4 | 1,620 | 65 | 36 | 27 | 20 | |
| 4 X 5 | 1,500 | 60 | 33 | 25 | 18 | |
| 4 X 6 | 1,320 | 53 | 29 | 22 | 16 | |
| 4 X 7 | 1,140 | 46 | 25 | 19 | 14 | |
| 4 X 8 | 1,020 | 41 | 23 | 17 | 12 | |
| 4 X 9 | 900 | 36 | 20 | 15 | 11 | |
| 4 X 10 | 780 | 31 | 17 | 13 | 9 | |
| 4 X 11 | 690 | 28 | 15 | 12 | 8 | |
| 4 X 12 | 600 | 24 | 13 | 10 | 7 | |
| 4 X 13 | 570 | 23 | 13 | 10 | 7 | |
| 4 X 14 | 540 | 22 | 12 | 9 | 6 | |
| 4 X 15 | 510 | 20 | 11 | 9 | 6 | |
| 4 X 16 | 480 | 19 | 11 | 8 | 6 | |
| 4 X 17 | 420 | 17 | 9 | 7 | 5 | |
| 4 X 18 | 360 | 14 | 8 | 6 | 4 | |
| 4 X 19 | 300 | 12 | 7 | 5 | 3 | |
| 4 X 20 | 240 | 10 | 5 | 4 | 3 | |



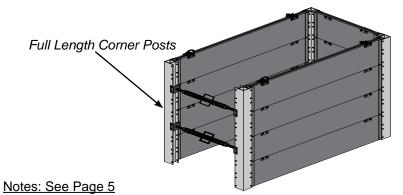






5 and 6 ft. ConfigurationsStruts on 36 in. vertical centers on open end

| | A-Box TM Modular | Trench Shi | Depth of Cut (| ft) Soil Type | |
|----------------|-----------------------------|------------|----------------|----------------|------|
| Width x Length | Shield Capacity | | | | G 00 |
| (Ft.) | (PSF) | A | В | C-60 | C-80 |
| 5 X 2 | 1,620 | 65 | 36 | 27 | 20 |
| 5 X 5 | 1,500 | 60 | 33 | 25 | 18 |
| 5 X 6 | 1,320 | 53 | 29 | 22 | 16 |
| 5 X 7 | 1,140 | 46 | 25 | 19 | 14 |
| 5 X 8 | 1,020 | 41 | 23 | 17 | 12 |
| 5 X 9 | 870 | 35 | 19 | 15 | 10 |
| 5 X 10 | 720 | 29 | 16 | 12 | 9 |
| 5 X 11 | 660 | 26 | 15 | 11 | 8 |
| 5 X 12 | 600 | 24 | 13 | 10 | 7 |
| 5 X 13 | 570 | 23 | 13 | 10 | 7 |
| 5 X 14 | 540 | 22 | 12 | 9 | 6 |
| 5 X 15 | 510 | 20 | 11 | 9 | 6 |
| 5 X 16 | 480 | 19 | 11 | 8 | 6 |
| 5 X 17 | 420 | 17 | 9 | 7 | 5 |
| 5 X 18 | 360 | 14 | 8 | 6 | 4 |
| 5 X 19 | 300 | 12 | 7 | 5 | 3 |
| 5 X 20 | 240 | 10 | 5 | 4 | 3 |
| 6 X 2 | 1,560 | 62 | 35 | 26 | 19 |
| 6 X 6 | 1,320 | 53 | 29 | 22 | 16 |
| 6 X 7 | 1,140 | 46 | 25 | 19 | 14 |
| 6 X 8 | 1,020 | 41 | 23 | 17 | 12 |
| 6 X 9 | 870 | 35 | 19 | 15 | 10 |
| 6 X 10 | 720 | 29 | 16 | 12 | 9 |
| 6 X 11 | 660 | 26 | 15 | 11 | 8 |
| 6 X 12 | 600 | 24 | 13 | 10 | 7 |
| 6 X 13 | 570 | 23 | 13 | 10 | 7 |
| 6 X 14 | 540 | 22 | 12 | 9 | 6 |
| 6 X 15 | 510 | 20 | 11 | 9 | 6 |
| 6 X 16 | 480 | 19 | 11 | 8 | 6 |
| 6 X 17 | 420 | 17 | 9 | 7 | 5 |
| 6 X 18 | 360 | 14 | 8 | 6 | 4 |
| 6 X 19 | 300 | 12 | 7 | 5 | 3 |
| 6 X 20 | 240 | 10 | 5 | 4 | 3 |



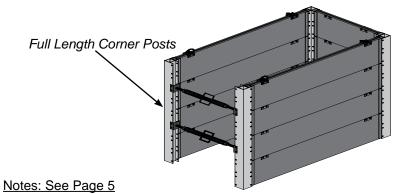






7 and 8 ft. Configurations Struts on 36 in. vertical centers on open end

| Vidth x Length | Shield Capacity | Depth of Cut (ft.) - Soil Type | | | | |
|----------------|-----------------|--------------------------------|----|------|------|--|
| (Ft.) | (PSF) | A | В | C-60 | C-80 | |
| 7 X 2 | 1,560 | 62 | 35 | 26 | 19 | |
| 7 X 7 | 1,140 | 46 | 25 | 19 | 14 | |
| 7 X 8 | 1,020 | 41 | 23 | 17 | 12 | |
| 7 X 9 | 870 | 35 | 19 | 15 | 10 | |
| 7 X 10 | 720 | 29 | 16 | 12 | 9 | |
| 7 X 11 | 660 | 26 | 15 | 11 | 8 | |
| 7 X 12 | 600 | 24 | 13 | 10 | 7 | |
| 7 X 13 | 570 | 23 | 13 | 10 | 7 | |
| 7 X 14 | 540 | 22 | 12 | 9 | 6 | |
| 7 X 15 | 510 | 20 | 11 | 9 | 6 | |
| 7 X 16 | 480 | 19 | 11 | 8 | 6 | |
| 7 X 17 | 420 | 17 | 9 | 7 | 5 | |
| 7 X 18 | 360 | 14 | 8 | 6 | 4 | |
| 7 X 19 | 300 | 12 | 7 | 5 | 3 | |
| 7 X 20 | 240 | 10 | 5 | 4 | 3 | |
| 8 X 2 | 144 | 6 | 3 | 2 | 1 | |
| 8 X 8 | 1,020 | 41 | 23 | 17 | 12 | |
| 8 X 9 | 870 | 35 | 19 | 15 | 10 | |
| 8 X 10 | 720 | 29 | 16 | 12 | 9 | |
| 8 X 11 | 630 | 25 | 14 | 11 | 7 | |
| 8 X 12 | 540 | 22 | 12 | 9 | 6 | |
| 8 X 13 | 510 | 20 | 11 | 9 | 6 | |
| 8 X 14 | 480 | 19 | 11 | 8 | 6 | |
| 8 X 15 | 480 | 19 | 11 | 8 | 6 | |
| 8 X 16 | 480 | 19 | 11 | 8 | 6 | |
| 8 X 17 | 420 | 17 | 9 | 7 | 5 | |
| 8 X 18 | 360 | 14 | 8 | 6 | 4 | |
| 8 X 19 | 300 | 12 | 7 | 5 | 3 | |
| 8 X 20 | 240 | 10 | 5 | 4 | 3 | |



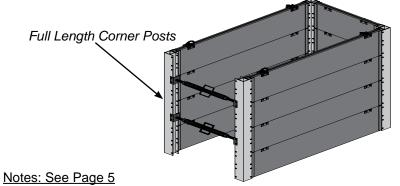






9, 10, and 11 ft. Configurations Struts on 36 in. vertical centers on open end

| | | 3-Sided Build-A-Box™ Modular Trench Shield System Width v Longth Shield Conscity Double of Cyt (ft.) Soil Type | | | | | | |
|----------------|-----------------|---|----|------|------|--|--|--|
| Width x Length | Shield Capacity | Depth of Cut (ft.) - Soil Type | | | | | | |
| (Ft.) | (PSF) | A | В | C-60 | C-80 | | | |
| 9 X 2 | 1,200 | 48 | 27 | 20 | 15 | | | |
| 9 X 9 | 810 | 32 | 18 | 14 | 10 | | | |
| 9 X 10 | 720 | 29 | 16 | 12 | 9 | | | |
| 9 X 11 | 630 | 25 | 14 | 11 | 7 | | | |
| 9 X 12 | 540 | 22 | 12 | 9 | 6 | | | |
| 9 X 13 | 510 | 20 | 11 | 9 | 6 | | | |
| 9 X 14 | 480 | 19 | 11 | 8 | 6 | | | |
| 9 X 15 | 480 | 19 | 11 | 8 | 6 | | | |
| 9 X 16 | 480 | 19 | 11 | 8 | 6 | | | |
| 9 X 17 | 420 | 17 | 9 | 7 | 5 | | | |
| 9 X 18 | 360 | 14 | 8 | 6 | 4 | | | |
| 9 X 19 | 300 | 12 | 7 | 5 | 3 | | | |
| 9 X 20 | 240 | 10 | 5 | 4 | 3 | | | |
| 10 X 2 | 960 | 38 | 21 | 16 | 12 | | | |
| 10 X 10 | 660 | 26 | 15 | 11 | 8 | | | |
| 10 X 11 | 600 | 24 | 13 | 10 | 7 | | | |
| 10 X 12 | 540 | 22 | 12 | 9 | 6 | | | |
| 10 X 13 | 510 | 20 | 11 | 9 | 6 | | | |
| 10 X 14 | 480 | 19 | 11 | 8 | 6 | | | |
| 10 X 15 | 480 | 19 | 11 | 8 | 6 | | | |
| 10 X 16 | 480 | 19 | 11 | 8 | 6 | | | |
| 10 X 17 | 420 | 17 | 9 | 7 | 5 | | | |
| 10 X 18 | 360 | 14 | 8 | 6 | 4 | | | |
| 10 X 19 | 300 | 12 | 7 | 5 | 3 | | | |
| 10 X 20 | 240 | 10 | 5 | 4 | 3 | | | |
| 11 X 2 | 840 | 34 | 19 | 14 | 10 | | | |
| 11 X 11 | 600 | 24 | 13 | 10 | 7 | | | |
| 11 X 12 | 540 | 22 | 12 | 9 | 6 | | | |
| 11 X 13 | 510 | 20 | 11 | 9 | 6 | | | |
| 11 X 14 | 480 | 19 | 11 | 8 | 6 | | | |
| 11 X 15 | 480 | 19 | 11 | 8 | 6 | | | |
| 11 X 16 | 480 | 19 | 11 | 8 | 6 | | | |
| 11 X 17 | 420 | 17 | 9 | 7 | 5 | | | |
| 11 X 18 | 360 | 14 | 8 | 6 | 4 | | | |
| 11 X 19 | 300 | 12 | 7 | 5 | 3 | | | |
| 11 X 20 | 240 | 10 | 5 | 4 | 3 | | | |



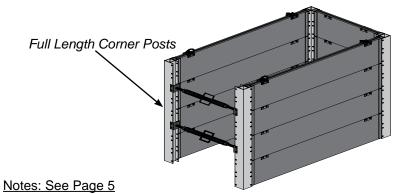







12, 13, 14, and 15 ft. Configurations Struts on 36 in. vertical centers on open end

| Vidth x Length | Shield Capacity | Depth of Cut (ft.) - Soil Type | | | | |
|----------------|-----------------|--------------------------------|----|------|------|--|
| (Ft.) | (PSF) | A | В | C-60 | C-80 | |
| 12 X 2 | 780 | 31 | 17 | 13 | 9 | |
| 12 X 12 | 540 | 22 | 12 | 9 | 6 | |
| 12 X 13 | 510 | 20 | 11 | 9 | 6 | |
| 12 X 14 | 480 | 19 | 11 | 8 | 6 | |
| 12 X 15 | 480 | 19 | 11 | 8 | 6 | |
| 12 X 16 | 480 | 19 | 11 | 8 | 6 | |
| 12 X 17 | 420 | 17 | 9 | 7 | 5 | |
| 12 X 18 | 360 | 14 | 8 | 6 | 4 | |
| 12 X 19 | 300 | 12 | 7 | 5 | 3 | |
| 12 X 20 | 240 | 10 | 5 | 4 | 3 | |
| 13 X 2 | 660 | 26 | 15 | 11 | 8 | |
| 13 X 13 | 510 | 20 | 11 | 9 | 6 | |
| 13 X 14 | 480 | 19 | 11 | 8 | 6 | |
| 13 X 15 | 480 | 19 | 11 | 8 | 6 | |
| 13 X 16 | 480 | 19 | 11 | 8 | 6 | |
| 13 X 17 | 420 | 17 | 9 | 7 | 5 | |
| 13 X 18 | 360 | 14 | 8 | 6 | 4 | |
| 13 X 19 | 300 | 12 | 7 | 5 | 3 | |
| 13 X 20 | 240 | 10 | 5 | 4 | 3 | |
| 14 X 2 | 600 | 24 | 13 | 10 | 7 | |
| 14 X 14 | 480 | 19 | 11 | 8 | 6 | |
| 14 X 15 | 480 | 19 | 11 | 8 | 6 | |
| 14 X 16 | 480 | 19 | 11 | 8 | 6 | |
| 14 X 17 | 420 | 17 | 9 | 7 | 5 | |
| 14 X 18 | 360 | 14 | 8 | 6 | 4 | |
| 14 X 19 | 300 | 12 | 7 | 5 | 3 | |
| 14 X 20 | 240 | 10 | 5 | 4 | 3 | |
| 15 X 2 | 540 | 22 | 12 | 9 | 6 | |
| 15 X 15 | 480 | 19 | 11 | 8 | 6 | |
| 15 X 16 | 480 | 19 | 11 | 8 | 6 | |
| 15 X 17 | 420 | 17 | 9 | 7 | 5 | |
| 15 X 18 | 360 | 14 | 8 | 6 | 4 | |
| 15 X 19 | 300 | 12 | 7 | 5 | 3 | |
| 15 X 20 | 240 | 10 | 5 | 4 | 3 | |

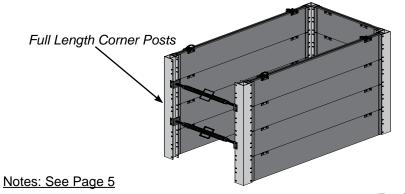







16, 17, 18, 19, and 20 ft. Configurations Struts on 36 in. vertical centers on open end

| 3-Sided Build-A-Box™ Modular Trench Shield System | | | | | | |
|--|-----------------|--------------------------------|----|------|------|--|
| Width x Length | Shield Capacity | Depth of Cut (ft.) - Soil Type | | | | |
| (Ft.) | (PSF) | A | В | C-60 | C-80 | |
| 16 X 2 | 480 | 19 | 11 | 8 | 6 | |
| 16 X 16 | 480 | 19 | 11 | 8 | 6 | |
| 16 X 17 | 420 | 17 | 9 | 7 | 5 | |
| 16 X 18 | 360 | 14 | 8 | 6 | 4 | |
| 16 X 19 | 300 | 12 | 7 | 5 | 3 | |
| 16 X 20 | 240 | 10 | 5 | 4 | 3 | |
| 17 X 2 | 420 | 17 | 9 | 7 | 5 | |
| 17 X 17 | 420 | 17 | 9 | 7 | 5 | |
| 17 X 18 | 360 | 14 | 8 | 6 | 4 | |
| 17 X 19 | 300 | 12 | 7 | 5 | 3 | |
| 17 X 20 | 240 | 10 | 5 | 4 | 3 | |
| 18 X 2 | 360 | 14 | 8 | 6 | 4 | |
| 18 X 18 | 360 | 14 | 8 | 6 | 4 | |
| 18 X 19 | 300 | 12 | 7 | 5 | 3 | |
| 18 X 20 | 240 | 10 | 5 | 4 | 3 | |
| 19 X 2 | 300 | 12 | 7 | 5 | 3 | |
| 19 X 19 | 300 | 12 | 7 | 5 | 3 | |
| 19 X 20 | 240 | 10 | 5 | 4 | 3 | |
| 20 X 2 | 240 | 10 | 5 | 4 | 3 | |
| 20 X 20 | 240 | 10 | 5 | 4 | 3 | |

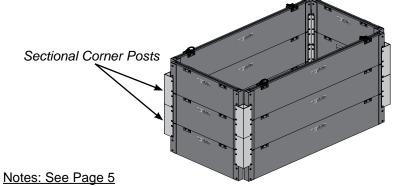







3 and 4 ft. Configurations

| 4-Sided Build-A-Box [™] Modular Trench Shield System | | | | | | |
|--|-----------------|----|--------------|------------------|------|--|
| Width x Length | Shield Capacity | | Depth of Cut | ft.) - Soil Type | | |
| (Ft.) | (PSF) | A | В | C-60 | C-80 | |
| 3 X 2 | 2,160 | 86 | 48 | 36 | 27 | |
| 3 X 3 | 2,160 | 86 | 48 | 36 | 27 | |
| 3 X 4 | 2,160 | 86 | 48 | 36 | 27 | |
| 3 X 5 | 2,100 | 84 | 47 | 35 | 26 | |
| 3 X 6 | 2,040 | 82 | 45 | 34 | 25 | |
| 3 X 7 | 1,740 | 70 | 39 | 29 | 21 | |
| 3 X 8 | 1,440 | 58 | 32 | 24 | 18 | |
| 3 X 9 | 1,200 | 48 | 27 | 20 | 15 | |
| 3 X 10 | 960 | 38 | 21 | 16 | 12 | |
| 3 X 11 | 840 | 34 | 19 | 14 | 10 | |
| 3 X 12 | 780 | 31 | 17 | 13 | 9 | |
| 3 X 13 | 660 | 26 | 15 | 11 | 8 | |
| 3 X 14 | 600 | 24 | 13 | 10 | 7 | |
| 3 X 15 | 540 | 22 | 12 | 9 | 6 | |
| 3 X 16 | 480 | 19 | 11 | 8 | 6 | |
| 3 X 17 | 420 | 17 | 9 | 7 | 5 | |
| 3 X 18 | 360 | 14 | 8 | 6 | 4 | |
| 3 X 19 | 300 | 12 | 7 | 5 | 3 | |
| 3 X 20 | 240 | 10 | 5 | 4 | 3 | |
| 4 X 2 | 2,160 | 86 | 48 | 36 | 27 | |
| 4 X 4 | 2,160 | 86 | 48 | 36 | 27 | |
| 4 X 5 | 2,100 | 84 | 47 | 35 | 26 | |
| 4 X 6 | 2,040 | 82 | 45 | 34 | 25 | |
| 4 X 7 | 1,620 | 65 | 36 | 27 | 20 | |
| 4 X 8 | 1,320 | 53 | 29 | 22 | 16 | |
| 4 X 9 | 1,200 | 48 | 27 | 20 | 15 | |
| 4 X 10 | 900 | 36 | 20 | 15 | 11 | |
| 4 X 11 | 840 | 34 | 19 | 14 | 10 | |
| 4 X 12 | 780 | 31 | 17 | 13 | 9 | |
| 4 X 13 | 660 | 26 | 15 | 11 | 8 | |
| 4 X 14 | 600 | 24 | 13 | 10 | 7 | |
| 4 X 15 | 540 | 22 | 12 | 9 | 6 | |
| 4 X 16 | 480 | 19 | 11 | 8 | 6 | |
| 4 X 17 | 420 | 17 | 9 | 7 | 5 | |
| 4 X 18 | 360 | 14 | 8 | 6 | 4 | |
| 4 X 19 | 300 | 12 | 7 | 5 | 3 | |
| 4 X 20 | 240 | 10 | 5 | 4 | 3 | |

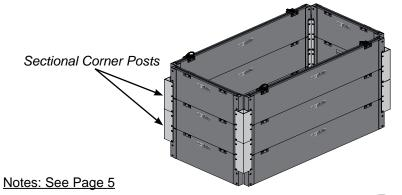






5 and 6 ft. Configurations

| 4-Sided Build-A-Box [™] Modular Trench Shield System | | | | | |
|--|-----------------|------------------|----|------|------|
| Width x Length | Shield Capacity | ft.) - Soil Type | | | |
| (Ft.) | (PSF) | A | В | C-60 | C-80 |
| 5 X 2 | 2,100 | 84 | 47 | 35 | 26 |
| 5 X 5 | 2,100 | 84 | 47 | 35 | 26 |
| 5 X 6 | 2,040 | 82 | 45 | 34 | 25 |
| 5 X 7 | 1,620 | 65 | 36 | 27 | 20 |
| 5 X 8 | 1,200 | 48 | 27 | 20 | 15 |
| 5 X 9 | 1,050 | 42 | 23 | 18 | 13 |
| 5 X 10 | 900 | 36 | 20 | 15 | 11 |
| 5 X 11 | 840 | 34 | 19 | 14 | 10 |
| 5 X 12 | 780 | 31 | 17 | 13 | 9 |
| 5 X 13 | 660 | 26 | 15 | 11 | 8 |
| 5 X 14 | 600 | 24 | 13 | 10 | 7 |
| 5 X 15 | 540 | 22 | 12 | 9 | 6 |
| 5 X 16 | 480 | 19 | 11 | 8 | 6 |
| 5 X 17 | 420 | 17 | 9 | 7 | 5 |
| 5 X 18 | 360 | 14 | 8 | 6 | 4 |
| 5 X 19 | 300 | 12 | 7 | 5 | 3 |
| 5 X 20 | 240 | 10 | 5 | 4 | 3 |
| 6 X 2 | 2,100 | 84 | 47 | 35 | 26 |
| 6 X 6 | 2,040 | 82 | 45 | 34 | 25 |
| 6 X 7 | 1,620 | 65 | 36 | 27 | 20 |
| 6 X 8 | 1,260 | 50 | 28 | 21 | 15 |
| 6 X 9 | 900 | 36 | 20 | 15 | 11 |
| 6 X 10 | 840 | 34 | 19 | 14 | 10 |
| 6 X 11 | 810 | 32 | 18 | 14 | 10 |
| 6 X 12 | 780 | 31 | 17 | 13 | 9 |
| 6 X 13 | 660 | 26 | 15 | 11 | 8 |
| 6 X 14 | 600 | 24 | 13 | 10 | 7 |
| 6 X 15 | 540 | 22 | 12 | 9 | 6 |
| 6 X 16 | 480 | 19 | 11 | 8 | 6 |
| 6 X 17 | 420 | 17 | 9 | 7 | 5 |
| 6 X 18 | 360 | 14 | 8 | 6 | 4 |
| 6 X 19 | 300 | 12 | 7 | 5 | 3 |
| 6 X 20 | 240 | 10 | 5 | 4 | 3 |

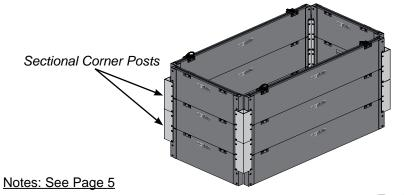






7 and 8 ft. Configurations

| Vidth x Length | Shield Capacity | Depth of Cut (ft.) - Soil Type | | | | |
|----------------|-----------------|--------------------------------|----|------|------|--|
| (Ft.) | (PSF) | A | В | C-60 | C-80 | |
| 7 X 2 | 1,740 | 70 | 39 | 29 | 21 | |
| 7 X 7 | 1,620 | 65 | 36 | 27 | 20 | |
| 7 X 8 | 1,200 | 48 | 27 | 20 | 15 | |
| 7 X 9 | 1,020 | 41 | 23 | 17 | 12 | |
| 7 X 10 | 840 | 34 | 19 | 14 | 10 | |
| 7 X 11 | 780 | 31 | 17 | 13 | 9 | |
| 7 X 12 | 720 | 29 | 16 | 12 | 9 | |
| 7 X 13 | 630 | 25 | 14 | 11 | 7 | |
| 7 X 14 | 540 | 22 | 12 | 9 | 6 | |
| 7 X 15 | 510 | 20 | 11 | 9 | 6 | |
| 7 X 16 | 480 | 19 | 11 | 8 | 6 | |
| 7 X 17 | 420 | 17 | 9 | 7 | 5 | |
| 7 X 18 | 360 | 14 | 8 | 6 | 4 | |
| 7 X 19 | 300 | 12 | 7 | 5 | 3 | |
| 7 X 20 | 240 | 10 | 5 | 4 | 3 | |
| 8 X 2 | 1,620 | 65 | 36 | 27 | 20 | |
| 8 X 8 | 1,200 | 48 | 27 | 20 | 15 | |
| 8 X 9 | 1,020 | 41 | 23 | 17 | 12 | |
| 8 X 10 | 840 | 34 | 19 | 14 | 10 | |
| 8 X 11 | 780 | 31 | 17 | 13 | 9 | |
| 8 X 12 | 720 | 29 | 16 | 12 | 9 | |
| 8 X 13 | 630 | 25 | 14 | 11 | 7 | |
| 8 X 14 | 540 | 22 | 12 | 9 | 6 | |
| 8 X 15 | 510 | 20 | 11 | 9 | 6 | |
| 8 X 16 | 480 | 19 | 11 | 8 | 6 | |
| 8 X 17 | 420 | 17 | 9 | 7 | 5 | |
| 8 X 18 | 360 | 14 | 8 | 6 | 4 | |
| 8 X 19 | 300 | 12 | 7 | 5 | 3 | |
| 8 X 20 | 240 | 10 | 5 | 4 | 3 | |

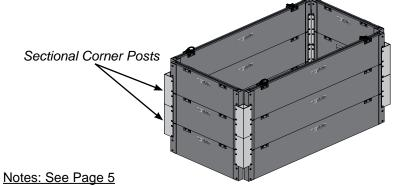






9, 10, and 11 ft. Configurations

| Width x Length | Shield Capacity | Depth of Cut (ft.) - Soil Type | | | | |
|----------------|-----------------|--------------------------------|----|------|------|--|
| (Ft.) | (PSF) | A | В | C-60 | C-80 | |
| 9 X 2 | 1,200 | 48 | 27 | 20 | 15 | |
| 9 X 9 | 1,020 | 41 | 23 | 17 | 12 | |
| 9 X 10 | 840 | 34 | 19 | 14 | 10 | |
| 9 X 11 | 780 | 31 | 17 | 13 | 9 | |
| 9 X 12 | 720 | 29 | 16 | 12 | 9 | |
| 9 X 13 | 630 | 25 | 14 | 11 | 7 | |
| 9 X 14 | 540 | 22 | 12 | 9 | 6 | |
| 9 X 15 | 510 | 20 | 11 | 9 | 6 | |
| 9 X 16 | 480 | 19 | 11 | 8 | 6 | |
| 9 X 17 | 420 | 17 | 9 | 7 | 5 | |
| 9 X 18 | 360 | 14 | 8 | 6 | 4 | |
| 9 X 19 | 300 | 12 | 7 | 5 | 3 | |
| 9 X 20 | 240 | 10 | 5 | 4 | 3 | |
| 10 X 2 | 840 | 34 | 19 | 14 | 10 | |
| 10 X 10 | 780 | 31 | 17 | 13 | 9 | |
| 10 X 11 | 750 | 30 | 17 | 13 | 9 | |
| 10 X 12 | 720 | 29 | 16 | 12 | 9 | |
| 10 X 13 | 630 | 25 | 14 | 11 | 7 | |
| 10 X 14 | 540 | 22 | 12 | 9 | 6 | |
| 10 X 15 | 510 | 20 | 11 | 9 | 6 | |
| 10 X 16 | 480 | 19 | 11 | 8 | 6 | |
| 10 X 17 | 420 | 17 | 9 | 7 | 5 | |
| 10 X 18 | 360 | 14 | 8 | 6 | 4 | |
| 10 X 19 | 300 | 12 | 7 | 5 | 3 | |
| 10 X 20 | 240 | 10 | 5 | 4 | 3 | |
| 11 X 2 | 840 | 34 | 19 | 14 | 10 | |
| 11 X 11 | 780 | 31 | 17 | 13 | 9 | |
| 11 X 12 | 720 | 29 | 16 | 12 | 9 | |
| 11 X 13 | 630 | 25 | 14 | 11 | 7 | |
| 11 X 14 | 540 | 22 | 12 | 9 | 6 | |
| 11 X 15 | 510 | 20 | 11 | 9 | 6 | |
| 11 X 16 | 480 | 19 | 11 | 8 | 6 | |
| 11 X 17 | 420 | 17 | 9 | 7 | 5 | |
| 11 X 18 | 360 | 14 | 8 | 6 | 4 | |
| 11 X 19 | 300 | 12 | 7 | 5 | 3 | |
| 11 X 20 | 240 | 10 | 5 | 4 | 3 | |

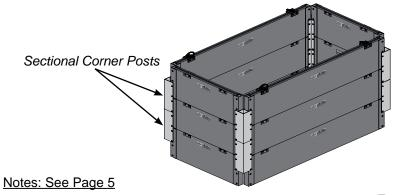






12, 13, 14, and 15 ft. Configurations

| Width x Length | Shield Capacity | ty Depth of Cut (ft.) - Soil Type | | | | | |
|----------------|-----------------|-----------------------------------|----|------|------|--|--|
| (Ft.) | (PSF) | A | B | C-60 | C-80 | | |
| 12 X 2 | 780 | 31 | 17 | 13 | 9 | | |
| 12 X 12 | 660 | 26 | 15 | 11 | 8 | | |
| 12 X 13 | 580 | 23 | 13 | 10 | 7 | | |
| 12 X 14 | 540 | 22 | 12 | 9 | 6 | | |
| 12 X 15 | 510 | 20 | 11 | 9 | 6 | | |
| 12 X 16 | 480 | 19 | 11 | 8 | 6 | | |
| 12 X 17 | 420 | 17 | 9 | 7 | 5 | | |
| 12 X 18 | 360 | 14 | 8 | 6 | 4 | | |
| 12 X 19 | 300 | 12 | 7 | 5 | 3 | | |
| 12 X 20 | 240 | 10 | 5 | 4 | 3 | | |
| 13 X 2 | 660 | 26 | 15 | 11 | 8 | | |
| 13 X 13 | 580 | 23 | 13 | 10 | 7 | | |
| 13 X 14 | 540 | 22 | 12 | 9 | 6 | | |
| 13 X 15 | 510 | 20 | 11 | 9 | 6 | | |
| 13 X 16 | 480 | 19 | 11 | 8 | 6 | | |
| 13 X 17 | 420 | 17 | 9 | 7 | 5 | | |
| 13 X 18 | 360 | 14 | 8 | 6 | 4 | | |
| 13 X 19 | 300 | 12 | 7 | 5 | 3 | | |
| 13 X 20 | 240 | 10 | 5 | 4 | 3 | | |
| 14 X 2 | 600 | 24 | 13 | 10 | 7 | | |
| 14 X 14 | 480 | 19 | 11 | 8 | 6 | | |
| 14 X 15 | 480 | 19 | 11 | 8 | 6 | | |
| 14 X 16 | 480 | 19 | 11 | 8 | 6 | | |
| 14 X 17 | 420 | 17 | 9 | 7 | 5 | | |
| 14 X 18 | 360 | 14 | 8 | 6 | 4 | | |
| 14 X 19 | 300 | 12 | 7 | 5 | 3 | | |
| 14 X 20 | 240 | 10 | 5 | 4 | 3 | | |
| 15 X 2 | 540 | 22 | 12 | 9 | 6 | | |
| 15 X 15 | 480 | 19 | 11 | 8 | 6 | | |
| 15 X 16 | 480 | 19 | 11 | 8 | 6 | | |
| 15 X 17 | 420 | 17 | 9 | 7 | 5 | | |
| 15 X 18 | 360 | 14 | 8 | 6 | 4 | | |
| 15 X 19 | 300 | 12 | 7 | 5 | 3 | | |
| 15 X 20 | 240 | 10 | 5 | 4 | 3 | | |










Additional Configurations

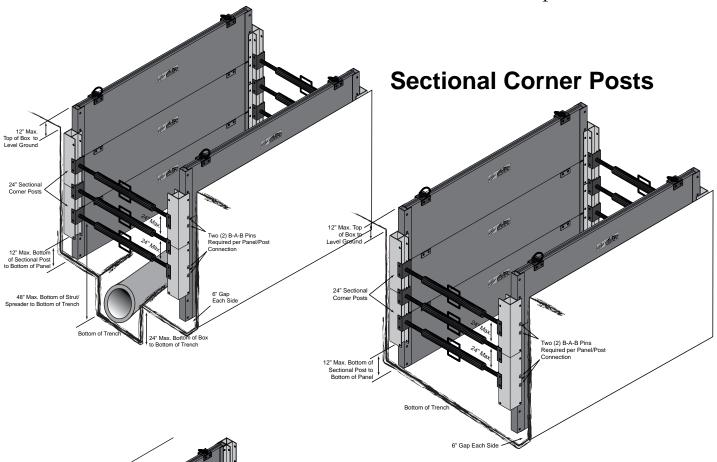
| 4-Sided Build-A-Box [™] Modular Trench Shield System | | | | | | |
|--|-----------------|----|--------------|-------------------|------|--|
| Width x Length | Shield Capacity | | Depth of Cut | (ft.) - Soil Type | | |
| (Ft.) | (PSF) | A | В | C-60 | C-80 | |
| 16 X 2 | 480 | 19 | 11 | 8 | 6 | |
| 16 X 16 | 480 | 19 | 11 | 8 | 6 | |
| 16 X 17 | 420 | 17 | 9 | 7 | 5 | |
| 16 X 18 | 360 | 14 | 8 | 6 | 4 | |
| 16 X 19 | 300 | 12 | 7 | 5 | 3 | |
| 16 X 20 | 240 | 10 | 5 | 4 | 3 | |
| 17 X 2 | 420 | 17 | 9 | 7 | 5 | |
| 17 X 17 | 420 | 17 | 9 | 7 | 5 | |
| 17 X 18 | 360 | 14 | 8 | 6 | 4 | |
| 17 X 19 | 300 | 12 | 7 | 5 | 3 | |
| 17 X 20 | 240 | 10 | 5 | 4 | 3 | |
| 18 X 2 | 360 | 14 | 8 | 6 | 4 | |
| 18 X 18 | 360 | 14 | 8 | 6 | 4 | |
| 18 X 19 | 300 | 12 | 7 | 5 | 3 | |
| 18 X 20 | 240 | 10 | 5 | 4 | 3 | |
| 19 X 2 | 300 | 12 | 7 | 5 | 3 | |
| 19 X 19 | 300 | 12 | 7 | 5 | 3 | |
| 19 X 20 | 240 | 10 | 5 | 4 | 3 | |
| 20 X 2 | 240 | 10 | 5 | 4 | 3 | |
| 20 X 20 | 240 | 10 | 5 | 4 | 3 | |

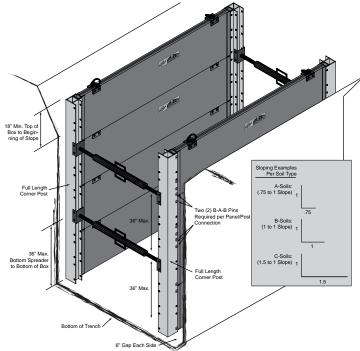




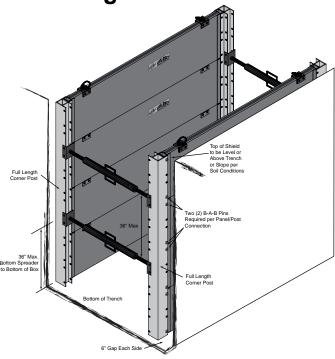


Shield and Spreader Placement





Full Length Corner Posts



Additional Certifications

The following additional certifications apply to pages 1-24 of this document, stamped by Alex Nedeltchev, P.E., on **May 1, 2009**.

